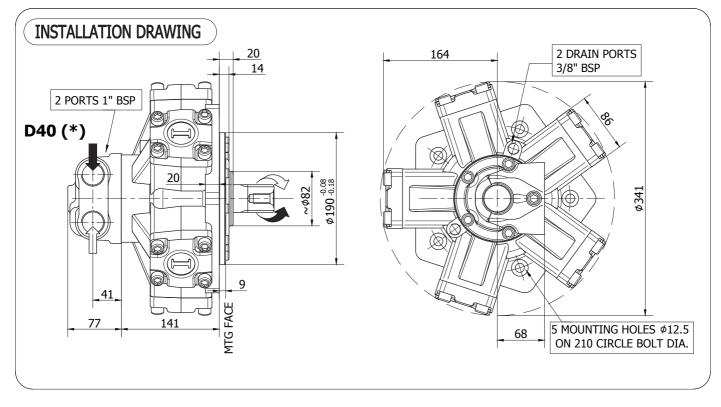


Italgroup Srl IAM SERIES - IAM H2 GENERAL CATALOGUE INDEX - IAM H2

IAM 200-250-300-350 H2 - INSTALLATION DRAWING	Pag	48 - 49
IAM 400-500-600 H2 - INSTALLATION DRAWING	N.	50 - 51
IAM 160-190-250/C190 H2 - INSTALLATION DRAWING	"	52 - 53
IAM 250-300-350-400/C300 H2 - INSTALLATION DRAWING	"	54 - 55
IAM 200/B10 H2 - INSTALLATION DRAWING	N	56 - 57
IAM H2/PH - INSTALLATION DRAWING		58 - 59
IAM H2/GM2 - INSTALLATION DRAWING	w	60 - 61
IAM H2/S - INSTALLATION DRAWING	w	62 - 63
IAM H2 - PERFORMANCE DRAWINGS		64 - 69
IAM H2 - ORDERING CODE	w	70





		200	250	200	250
		200	250	300	350
DISPLACEMENT	[cc]	198	253	314	362
SPECIFIC TORQUE	[Nm/bar]	3.2	4.0	5.0	5.8
MAX. CONT. PRESSURE	[bar]	250	250	250	250
HYDROSTATIC TEST PRES- SURE	[bar]	420	420	420	420
MAX. CONT. SPEED	[rpm]	800	750	750	650
PEAK SPEED (***)	[rpm]	900	850	850	750
MAX. CONT. POWER (****)	[kW]	33	33	33	33
MAX. POWER	[kW]	49	49	49	49
MAX. CASE PRESSURE	[bar]	6	6	6	6
DRY WEIGHT	[kg]	42	42	42	42
TEMPERATURE RANGE (**)	[°C]	-30÷70	-30÷70	-30÷70	-30÷70

- (*) The standard distributor (D40) is shown. Please refer to distributors section (pag. 176-177) for differents distributor interfaces.

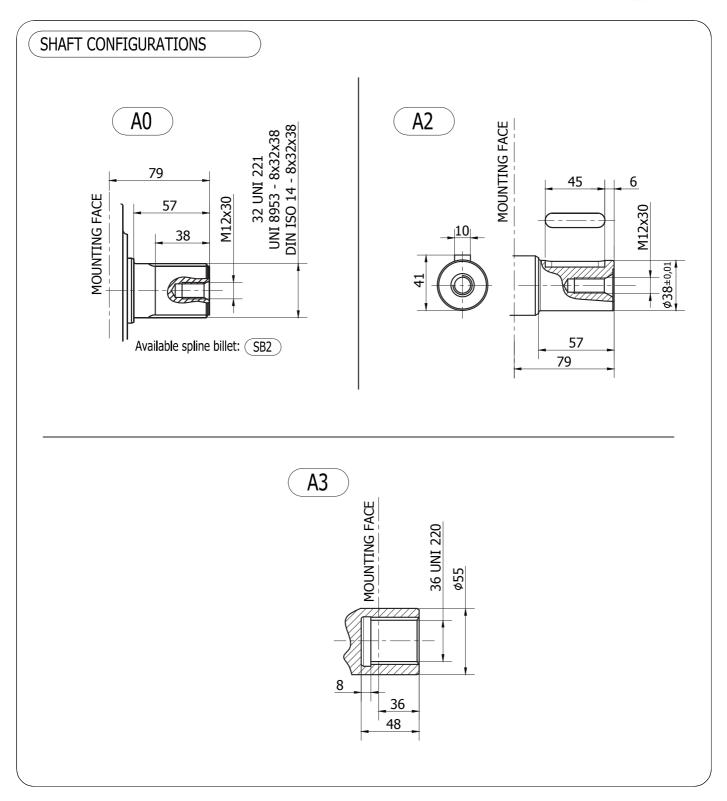
- (**) Please refer to the hydraulic fluid recommendations (pag. 10-11).

- (***) Do not exceed maximum power (see pag. 13).

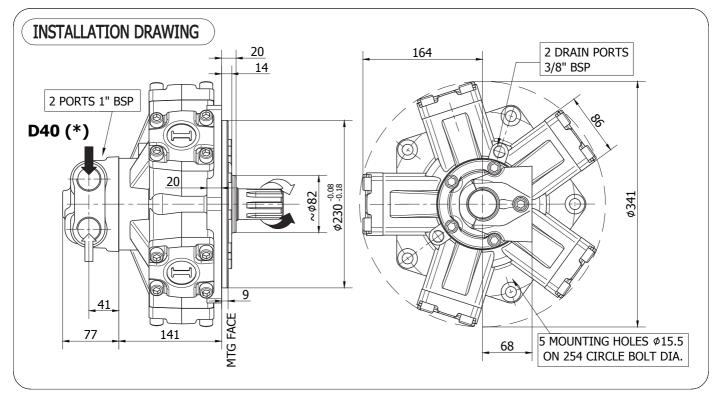
- (****) For motor operation with a continuous duty cycle at maximum continuous power the flushing is usually required. For more information please contact our technical department.

SHAFTS - IAM 200-250-300-350 H2









		400	500	600 (*****)
DISPLACEMENT	[cc]	424	492	584
SPECIFIC TORQUE	[Nm/bar]	6.7	7.8	9.3
MAX. CONT. PRESSURE	[bar]	250	250	250
HYDROSTATIC TEST PRES- SURE	[bar]	420	420	420
MAX. CONT. SPEED	[rpm]	600	500	500
PEAK SPEED (***)	[rpm]	700	600	600
MAX. CONT. POWER (****)	[kW]	33	33	33
MAX. POWER	[kW]	49	49	49
MAX. CASE PRESSURE	[bar]	6	6	6
DRY WEIGHT	[kg]	42	42	42
TEMPERATURE RANGE (**)	[°C]	-30÷70	-30÷70	-30÷70

- (*) The standard distributor (D40) is shown. Please refer to distributors section (pag. 176-177) for differents distributor interfaces.

- (**) Please refer to the hydraulic fluid recommendations (pag. 10-11).

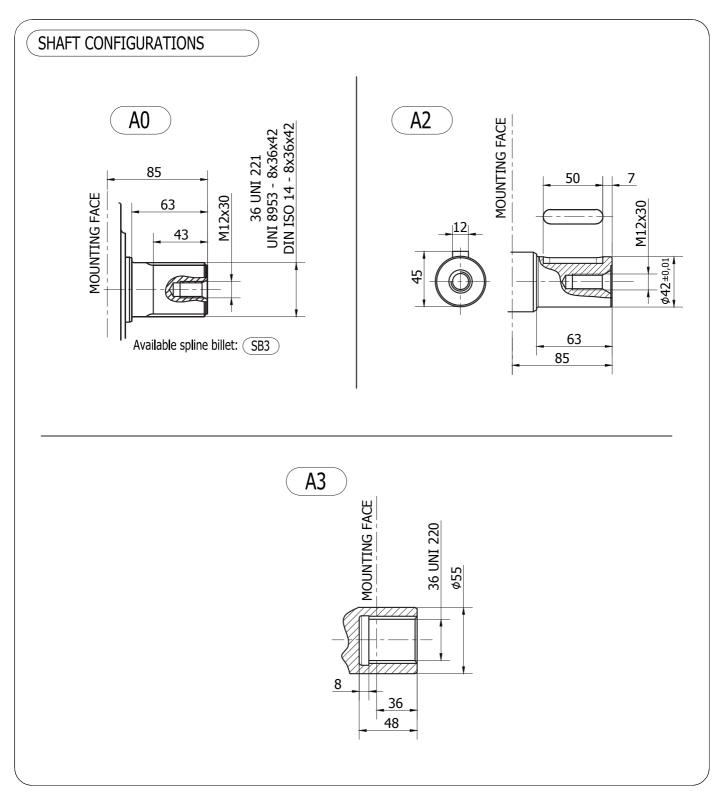
- (***) Do not exceed maximum power (see pag. 13).

- (****) For motor operation with a continuous duty cycle at maximum continuous power the flushing is usually required. For more information please contact our technical department.

- (*****) Only for spare parts market. Please contact our technical department for more details.

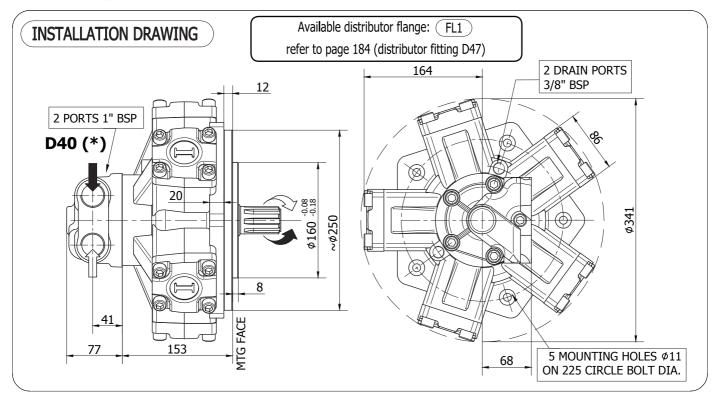
SHAFTS - IAM 400-500-600 H2





The data specified into the catalogue are for product description purpose only and must not be interpreted as warranted characteristics in legal sense. Italgroup S.r.l. reserves the right to implement modifications without notice. All partial or total reproduction and copy without written authorization of Italgroup S.r.l. is strictly forbidden.





		160	190	250
DISPLACEMENT	[cc]	162	198	253
SPECIFIC TORQUE	[Nm/bar]	2.6	3.2	4.0
MAX. CONT. PRESSURE	[bar]	250	250	250
HYDROSTATIC TEST PRES- SURE	[bar]	420	420	420
MAX. CONT. SPEED	[rpm]	950	800	750
PEAK SPEED (***)	[rpm]	1050	900	850
MAX. CONT. POWER (****)	[kW]	33	33	33
MAX. POWER	[kW]	49	49	49
MAX. CASE PRESSURE	[bar]	6	6	6
DRY WEIGHT	[kg]	42	42	42
TEMPERATURE RANGE (**)	[°C]	-30÷70	-30÷70	-30÷70

- (*) The standard distributor (D40) is shown. Please refer to distributors section (pag. 176-177) for differents distributor interfaces.

- (**) Please refer to the hydraulic fluid recommendations (pag. 10-11).

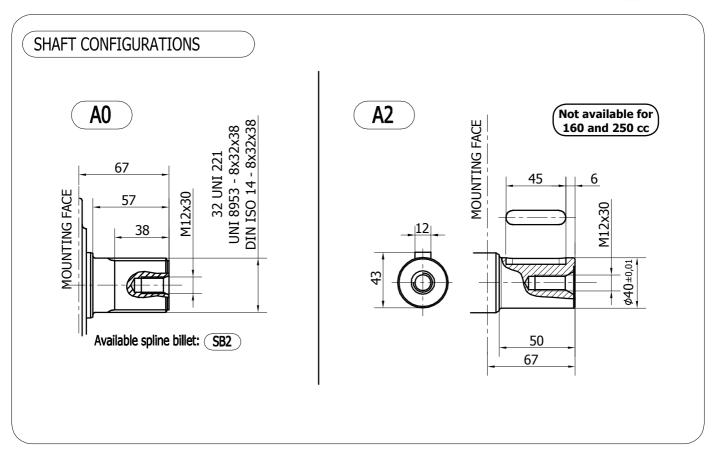
- (***) Do not exceed maximum power (see pag. 13).

- (****) For motor operation with a continuous duty cycle at maximum continuous power the flushing is usually required. For more information please contact our technical department.

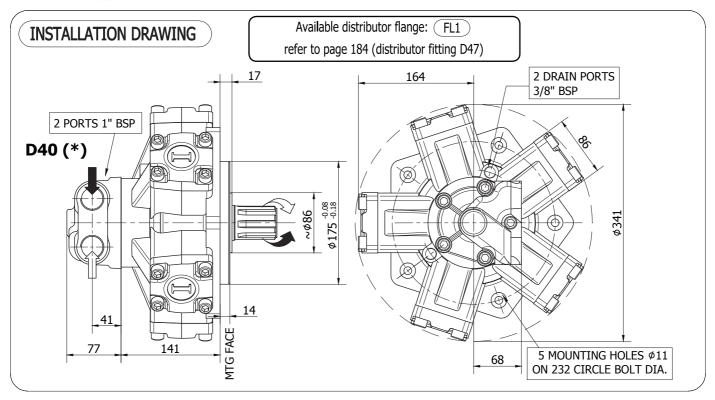
The data specified into the catalogue are for product description purpose only and must not be interpreted as warranted characteristics in legal sense. Italgroup S.r.l. reserves the right to implement modifications without notice. All partial or total reproduction and copy without written authorization of Italgroup S.r.l. is strictly forbidden.

SHAFTS - IAM 160-190-250/C190 H2









		250	300	350	400
DISPLACEMENT	[cc]	253	289	339	393
SPECIFIC TORQUE	[Nm/bar]	4.0	4.6	5.4	6.3
MAX. CONT. PRESSURE	[bar]	250	250	250	250
HYDROSTATIC TEST PRES- SURE	[bar]	420	420	420	420
MAX. CONT. SPEED	[rpm]	750	750	650	600
PEAK SPEED (***)	[rpm]	850	850	750	700
MAX. CONT. POWER (****)	[kW]	33	33	33	33
MAX. POWER	[kW]	49	49	49	49
MAX. CASE PRESSURE	[bar]	6	6	6	6
DRY WEIGHT	[kg]	42	42	42	42
TEMPERATURE RANGE (**)	[°C]	-30÷70	-30÷70	-30÷70	-30÷70

- (*) The standard distributor (D40) is shown. Please refer to distributors section (pag. 176-177) for differents distributor interfaces.

- (**) Please refer to the hydraulic fluid recommendations (pag. 10-11).

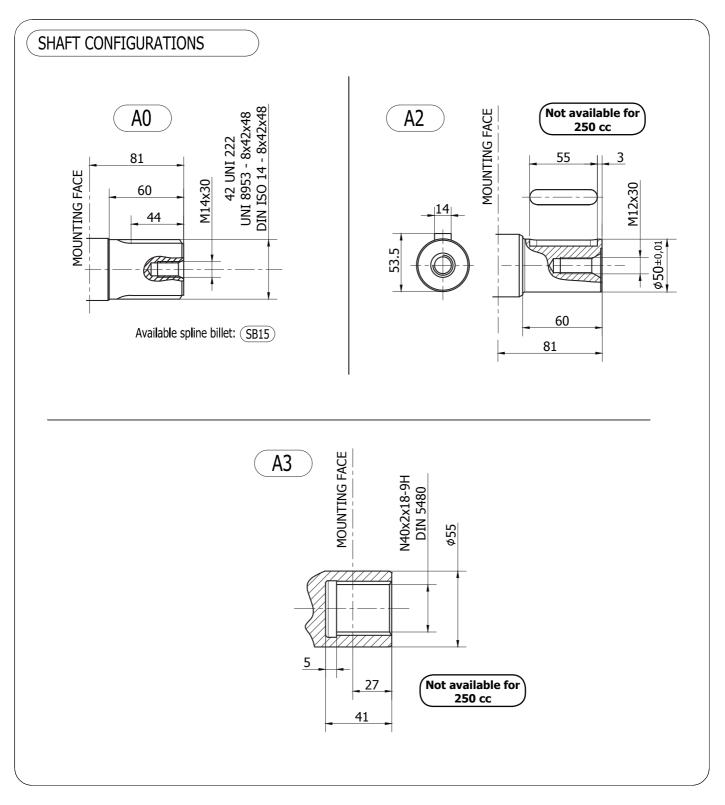
- (***) Do not exceed maximum power (see pag. 13).

- (****) For motor operation with a continuous duty cycle at maximum continuous power the flushing is usually required. For more information please contact our technical department.

The data specified into the catalogue are for product description purpose only and must not be interpreted as warranted characteristics in legal sense. Italgroup S.r.l. reserves the right to implement modifications without notice. All partial or total reproduction and copy without written authorization of Italgroup S.r.l. is strictly forbidden.

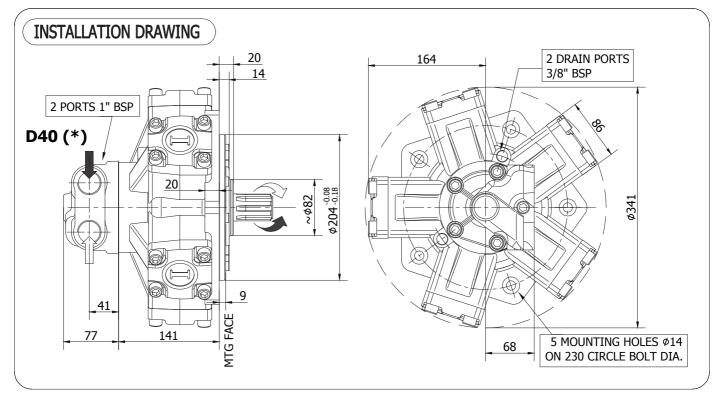
SHAFTS - IAM 250-300-350-400/C300 H2







IAM 200/B10 H2



TECHNICAL DATA

		200
DISPLACEMENT	[cc]	198
SPECIFIC TORQUE	[Nm/bar]	3.2
MAX. CONT. PRESSURE	[bar]	250
HYDROSTATIC TEST PRES- SURE	[bar]	420
MAX. CONT. SPEED	[rpm]	800
PEAK SPEED (***)	[rpm]	900
MAX. CONT. POWER (****)	[kW]	33
MAX. POWER	[kW]	49
MAX. CASE PRESSURE	[bar]	6
DRY WEIGHT	[kg]	42
TEMPERATURE RANGE (**)	[°C]	-30÷70

- (*) The standard distributor (D40) is shown. Please refer to distributors section (pag. 176-177) for differents distributor interfaces.

- (**) Please refer to the hydraulic fluid recommendations (pag. 10-11).

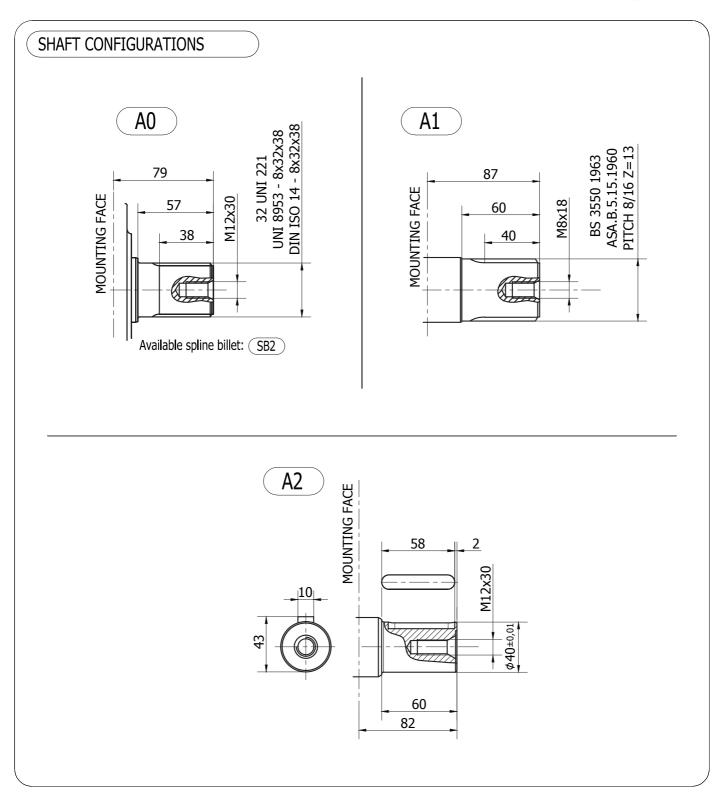
- (***) Do not exceed maximum power (see pag. 13).

- (****) For motor operation with a continuous duty cycle at maximum continuous power the flushing is usually required. For more information please contact our technical department.

The data specified into the catalogue are for product description purpose only and must not be interpreted as warranted characteristics in legal sense. Italgroup S.r.l. reserves the right to implement modifications without notice. All partial or total reproduction and copy without written authorization of Italgroup S.r.l. is strictly forbidden.

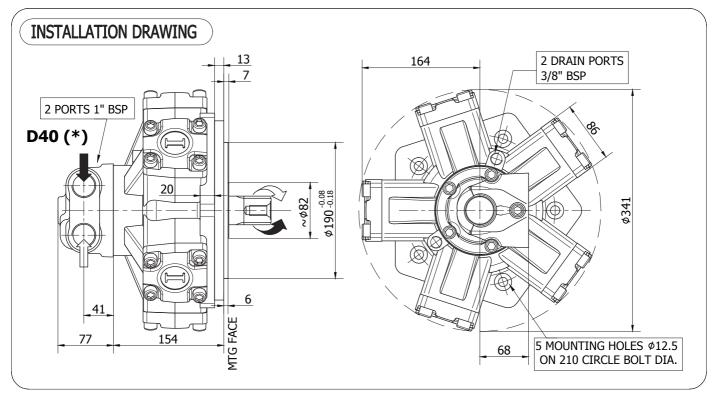
SHAFTS - IAM 200/B10 H2











		200	250	300	350	400	500	600 (*****)
DISPLACEMENT	[cc]	198	253	314	362	424	492	584
SPECIFIC TORQUE	[Nm/bar]	3.2	4.0	5.0	5.8	6.7	7.8	9.3
MAX. CONT. PRESSURE	[bar]	250	250	250	250	250	250	250
HYDROSTATIC TEST PRES- SURE	[bar]	420	420	420	420	420	420	420
MAX. CONT. SPEED	[rpm]	800	750	750	650	600	500	500
PEAK SPEED (***)	[rpm]	900	850	850	750	700	600	600
MAX. CONT. POWER (****)	[kW]	33	33	33	33	33	33	33
MAX. POWER	[kW]	49	49	49	49	49	49	49
MAX. CASE PRESSURE	[bar]	6	6	6	6	6	6	6
DRY WEIGHT	[kg]	42	42	42	42	42	42	42
TEMPERATURE RANGE (**)	[°C]	-30÷70	-30÷70	-30÷70	-30÷70	-30÷70	-30÷70	-30÷70

- (*) The standard distributor (D40) is shown. Please refer to distributors section (pag. 176-177) for differents distributor interfaces.

- (**) Please refer to the hydraulic fluid recommendations (pag. 10-11).

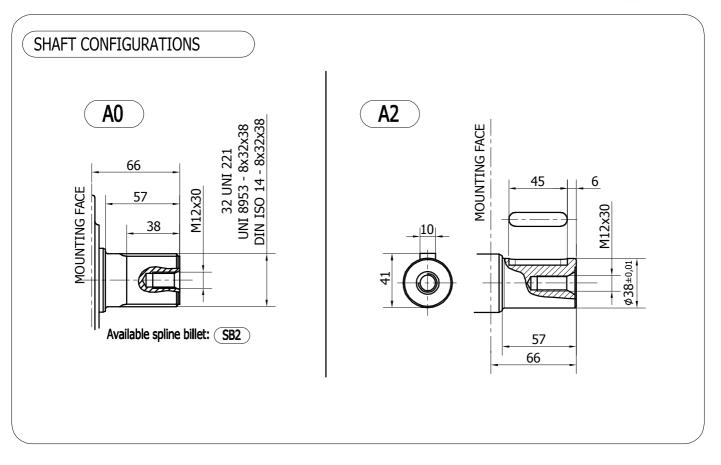
- (***) Do not exceed maximum power (see pag. 13).

- (****) For motor operation with a continuous duty cycle at maximum continuous power the flushing is usually required. For more information please contact our technical department.

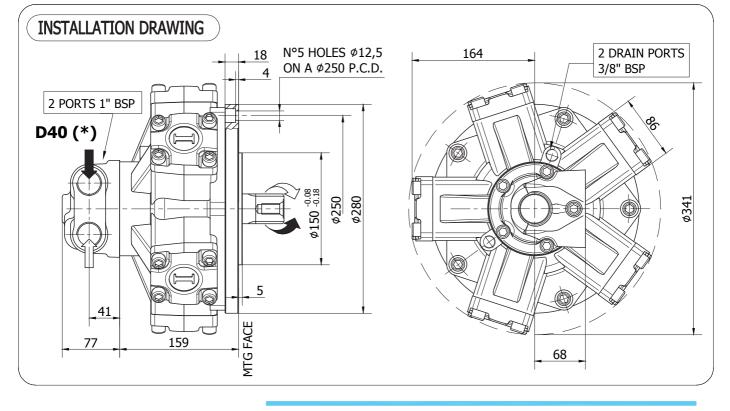
- (*****) Only for spare parts market. Please contact our technical department for more details.

SHAFTS - IAM H2/PH









		200	250	300	350	400	500	600 (*****)
DISPLACEMENT	[cc]	198	253	314	362	424	492	584
SPECIFIC TORQUE	[Nm/bar]	3.2	4.0	5.0	5.8	6.7	7.8	9.3
MAX. CONT. PRESSURE	[bar]	250	250	250	250	250	250	250
HYDROSTATIC TEST PRES- SURE	[bar]	420	420	420	420	420	420	420
MAX. CONT. SPEED	[rpm]	800	750	750	650	600	500	500
PEAK SPEED (***)	[rpm]	900	850	850	750	700	600	600
MAX. CONT. POWER (****)	[kW]	33	33	33	33	33	33	33
MAX. POWER	[kW]	49	49	49	49	49	49	49
MAX. CASE PRESSURE	[bar]	6	6	6	6	6	6	6
DRY WEIGHT	[kg]	42	42	42	42	42	42	42
TEMPERATURE RANGE (**)	[°C]	-30÷70	-30÷70	-30÷70	-30÷70	-30÷70	-30÷70	-30÷70

- (*) The standard distributor (D40) is shown. Please refer to distributors section (pag. 176-177) for differents distributor interfaces.

- (**) Please refer to the hydraulic fluid recommendations (pag. 10-11).

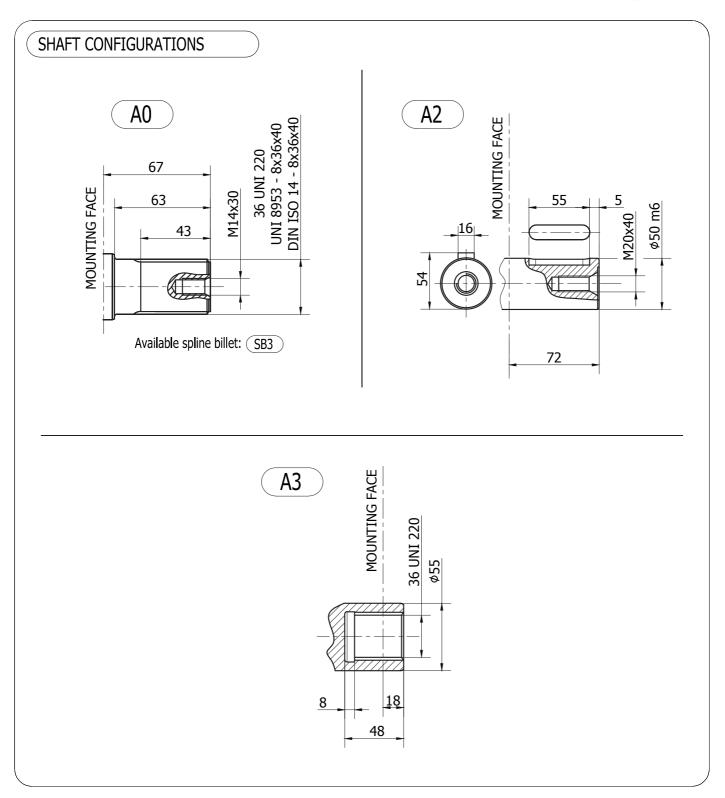
- (***) Do not exceed maximum power (see pag. 13).

- (****) For motor operation with a continuous duty cycle at maximum continuous power the flushing is usually required. For more information please contact our technical department.

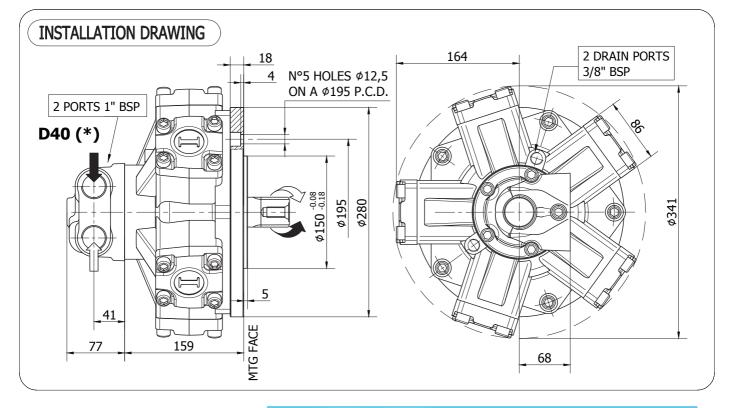
- (*****) Only for spare parts market. Please contact our technical department for more details.

SHAFTS - IAM H2/GM2









		200	250	300	350	400	500	600 (*****)
DISPLACEMENT	[cc]	198	253	314	362	424	492	584
SPECIFIC TORQUE	[Nm/bar]	3.2	4.0	5.0	5.8	6.7	7.8	9.3
MAX. CONT. PRESSURE	[bar]	250	250	250	250	250	250	250
HYDROSTATIC TEST PRES- SURE	[bar]	420	420	420	420	420	420	420
MAX. CONT. SPEED	[rpm]	800	750	750	650	600	500	500
PEAK SPEED (***)	[rpm]	900	850	850	750	700	600	600
MAX. CONT. POWER (****)	[kW]	33	33	33	33	33	33	33
MAX. POWER	[kW]	49	49	49	49	49	49	49
MAX. CASE PRESSURE	[bar]	6	6	6	6	6	6	6
DRY WEIGHT	[kg]	42	42	42	42	42	42	42
TEMPERATURE RANGE (**)	[°C]	-30÷70	-30÷70	-30÷70	-30÷70	-30÷70	-30÷70	-30÷70

- (*) The standard distributor (D40) is shown. Please refer to distributors section (pag. 176-177) for differents distributor interfaces.

- (**) Please refer to the hydraulic fluid recommendations (pag. 10-11).

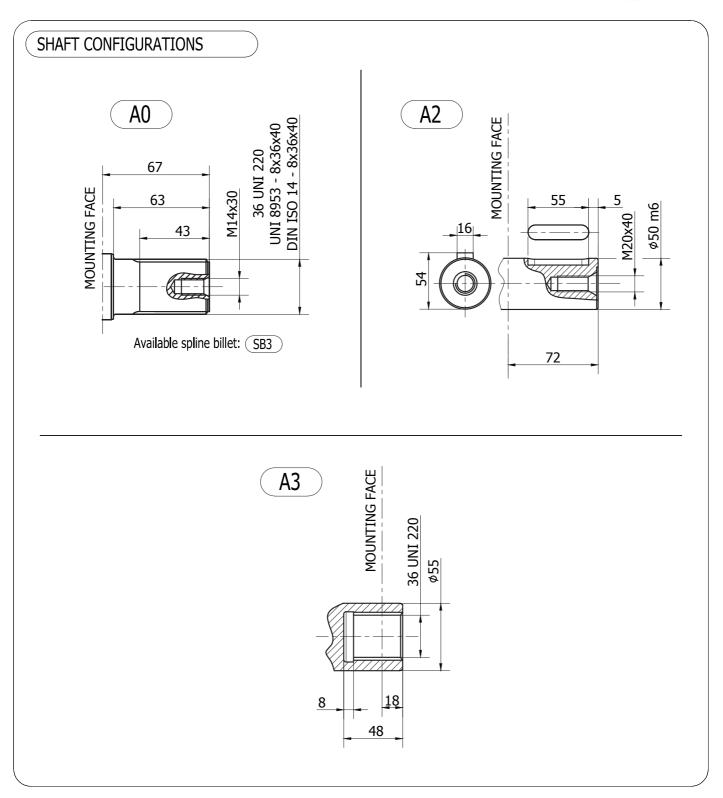
- (***) Do not exceed maximum power (see pag. 13).

- (****) For motor operation with a continuous duty cycle at maximum continuous power the flushing is usually required. For more information please contact our technical department.

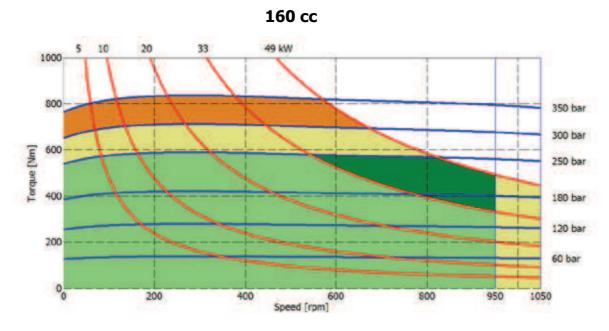
- (*****) Only for spare parts market. Please contact our technical department for more details.

SHAFTS - IAM H2/S

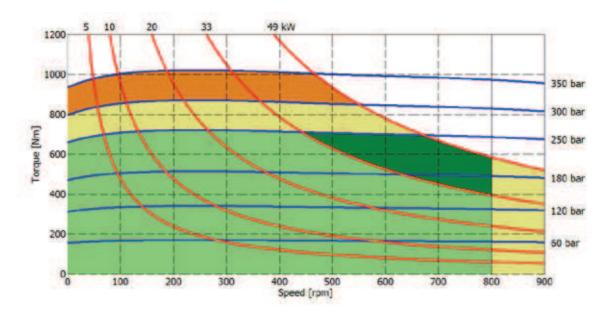








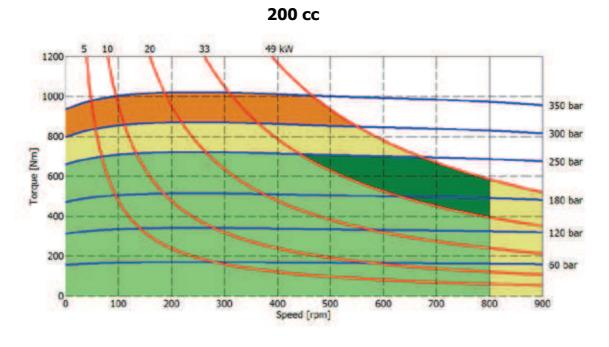
190 сс



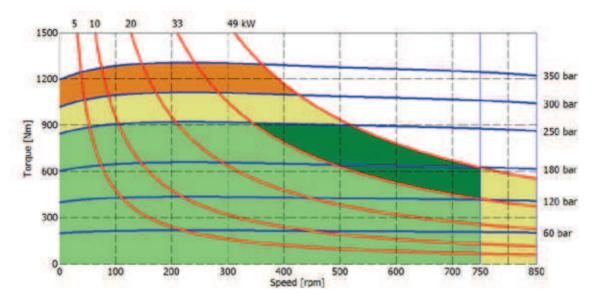
Continuous operation

Continuous operation with flushing or intermittent operation (see below for intermittent operation) Intermittent operation: permitted for a 15% of duty cycle, for 3 minutes maximum period Peak operation: permitted for very short periods (3-5 seconds every 10-15 minutes) The above diagrams are referring to the hydraulic motor working with a fluid in ideal conditions (viscosity at 40 cSt). In case the working temperature increases and viscosity reach values under the recommended values (see hydraulic fluid recommendations) flushing must be performed or ISO oil grade must be changed. The working temperature must not overcome 70 °C.





250 сс



Continuous operation

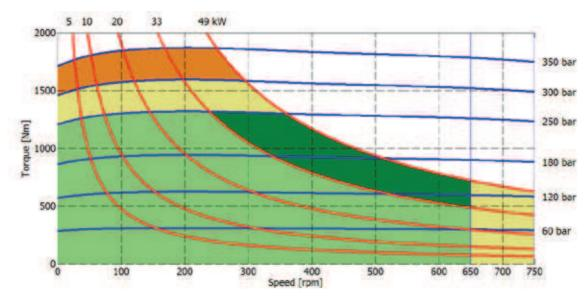
Continuous operation with flushing or intermittent operation (see below for intermittent operation) Intermittent operation: permitted for a 15% of duty cycle, for 3 minutes maximum period Peak operation: permitted for very short periods (3-5 seconds every 10-15 minutes) The above diagrams are referring to the hydraulic motor working with a fluid in ideal conditions (viscosity at 40 cSt). In case the working temperature increases and viscosity reach values under the recommended values (see hydraulic fluid recommendations) flushing must be performed or ISO oil grade must be changed. The working temperature must not overcome 70 °C.



49 kW 5 10 20 33 1800 350 bar 1500 300 bar 1200 [nul [Nm] 250 bar 900 180 bar 600 120 bar 300 60 bar 0 100 200 300 400 500 600 700 750 850 Speed [rpm]

300 cc



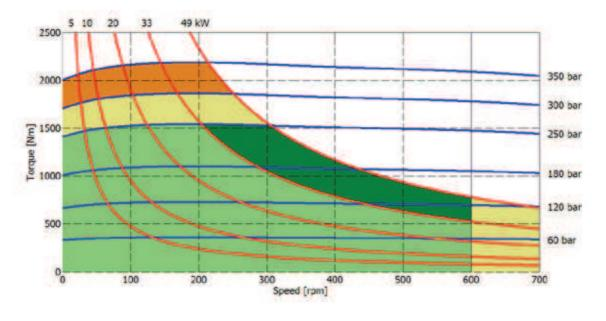


Continuous operation

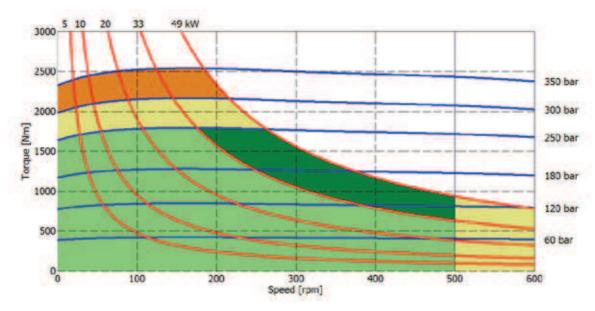
Continuous operation with flushing or intermittent operation (see below for intermittent operation) Intermittent operation: permitted for a 15% of duty cycle, for 3 minutes maximum period Peak operation: permitted for very short periods (3-5 seconds every 10-15 minutes) The above diagrams are referring to the hydraulic motor working with a fluid in ideal conditions (viscosity at 40 cSt). In case the working temperature increases and viscosity reach values under the recommended values (see hydraulic fluid recommendations) flushing must be performed or ISO oil grade must be changed. The working temperature must not overcome 70 °C.



400 сс



500 cc

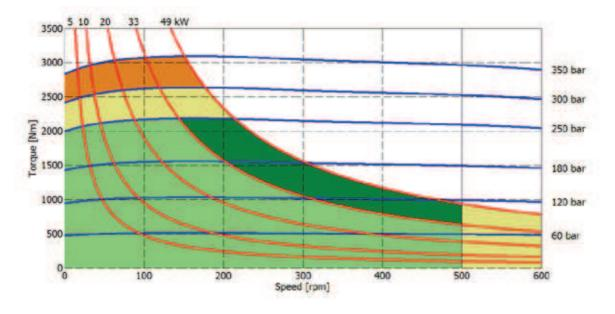


Continuous operation

Continuous operation with flushing or intermittent operation (see below for intermittent operation) Intermittent operation: permitted for a 15% of duty cycle, for 3 minutes maximum period Peak operation: permitted for very short periods (3-5 seconds every 10-15 minutes) The above diagrams are referring to the hydraulic motor working with a fluid in ideal conditions (viscosity at 40 cSt). In case the working temperature increases and viscosity reach values under the recommended values (see hydraulic fluid recommendations) flushing must be performed or ISO oil grade must be changed. The working temperature must not overcome 70 °C.



600 сс



Continuous operation

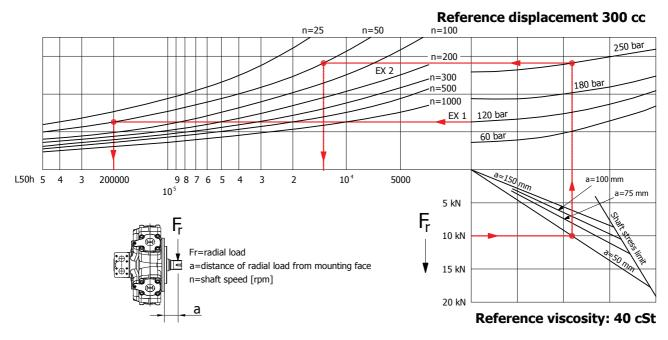
Continuous operation with flushing or intermittent operation (see below for intermittent operation) Intermittent operation: permitted for a 15% of duty cycle, for 3 minutes maximum period Peak operation: permitted for very short

periods (3-5 seconds every 10-15 minutes)

The above diagrams are referring to the hydraulic motor working with a fluid in ideal conditions (viscosity at 40 cSt). In case the working temperature increases and viscosity reach values under the recommended values (see hydraulic fluid recommendations) flushing must be performed or ISO oil grade must be changed. The working temperature must not overcome 70 °C.



BEARING LIFE



Example:

We suppose (EX1): p=120 [bar], n=50 [rpm]; we obtain an average lifetime of 200000 [h]. If we suppose (EX2): $F_r=10$ [kN], a=50 [mm], n=50 [rpm] and p=250 [bar] we obtain an average lifetime of 12500 [h].

The above data are referring to the IAM H2 series motors, displacement 300 cc.



