

ITALGROUP SRL IAM SERIES - IAM H45 GENERAL CATALOGUE

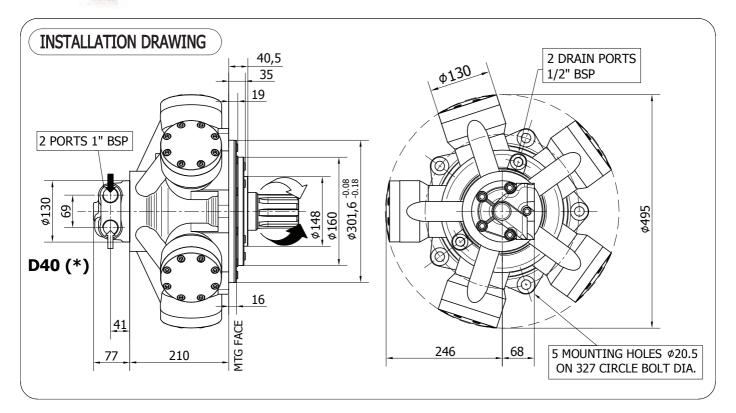
INDEX - IAM H45

IAM H45 - INSTALLATION DRAWING	Pag	112 - 113
IAM H45/C - INSTALLATION DRAWING		114 - 115
IAM H45 - PERFORMANCE DRAWINGS	"	116 - 118
IAM H45 - ORDERING CODE	w	119

The data specified into the catalogue are for product description purpose only and must not be interpreted as warranted characteristics in legal sense. Italgroup S.r.l. reserves the right to implement modifications without notice. All partial or total reproduction and copy without written authorization of Italgroup S.r.l. is strictly forbidden.



IAM H45



TECHNICAL DATA

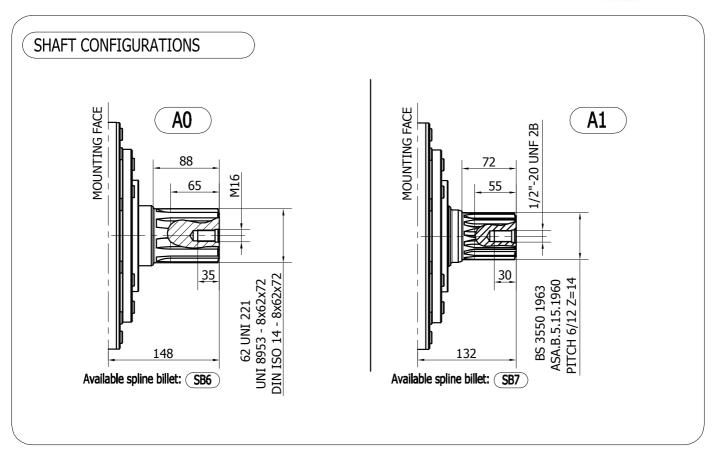
		1100	1400	1600	1800
DISPLACEMENT	[cc]	1183	1376	1648	1815
SPECIFIC TORQUE	[Nm/bar]	18.8	21.9	26.2	28.9
MAX. CONT. PRESSURE	[bar]	250	250	250	250
HYDROSTATIC TEST PRES- SURE	[bar]	420	420	420	420
MAX. CONT. SPEED	[rpm]	350	300	275	250
PEAK SPEED (***)	[rpm]	400	350	325	300
MAX. CONT. POWER (****)	[kW]	85	85	85	85
MAX. POWER	[kW]	120	120	120	120
MAX. CASE PRESSURE	[bar]	6	6	6	6
DRY WEIGHT	[kg]	118	118	118	118
TEMPERATURE RANGE (**)	[°C]	-30÷70	-30÷70	-30÷70	-30÷70

- (*) The standard distributor (D40) is shown. Please refer to distributors section (pag. 176-177) for differents distributor interfaces.
- (**) Please refer to the hydraulic fluid recommendations (pag. 10-11).
- (***) Do not exceed maximum power (see pag. 13).
- (****) For motor operation with a continuous duty cycle at maximum continuous power the flushing is usually required. For more information please contact our technical department.

The data specified into the catalogue are for product description purpose only and must not be interpreted as warranted characteristics in legal sense. Italgroup S.r.l. reserves the right to implement modifications without notice. All partial or total reproduction and copy without written authorization of Italgroup S.r.l. is strictly forbidden.

SHAFTS - IAM H45

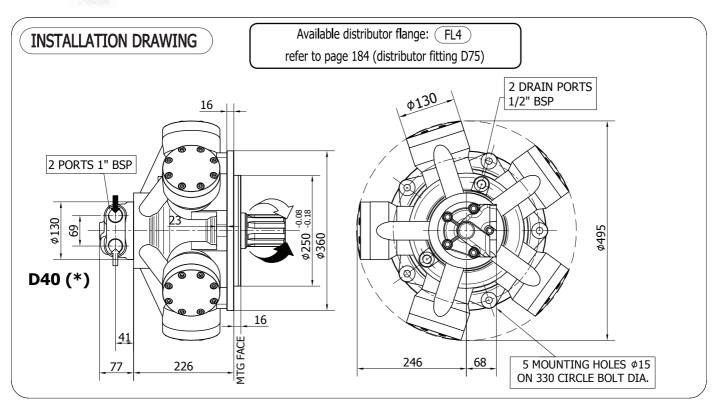




The data specified into the catalogue are for product description purpose only and must not be interpreted as warranted characteristics in legal sense. Italgroup S.r.l. reserves the right to implement modifications without notice. All partial or total reproduction and copy without written authorization of Italgroup S.r.l. is strictly forbidden.



IAM H45/C



TECHNICAL DATA

		1100	1400	1600
DISPLACEMENT	[cc]	1183	1376	1648
SPECIFIC TORQUE	[Nm/bar]	18.8	21.9	26.2
MAX. CONT. PRESSURE	[bar]	250	250	250
HYDROSTATIC TEST PRES- SURE	[bar]	420	420	420
MAX. CONT. SPEED	[rpm]	350	300	275
PEAK SPEED (***)	[rpm]	400	350	325
MAX. CONT. POWER (****)	[kW]	85	85	85
MAX. POWER	[kW]	120	120	120
MAX. CASE PRESSURE	[bar]	6	6	6
DRY WEIGHT	[kg]	118	118	118
TEMPERATURE RANGE (**)	[°C]	-30÷70	-30÷70	-30÷70

^{- (*)} The standard distributor (D40) is shown. Please refer to distributors section (pag. 176-177) for differents distributor interfaces.

The data specified into the catalogue are for product description purpose only and must not be interpreted as warranted characteristics in legal sense. Italgroup S.r.l. reserves the right to implement modifications without notice. All partial or total reproduction and copy without written authorization of Italgroup S.r.l. is strictly forbidden.

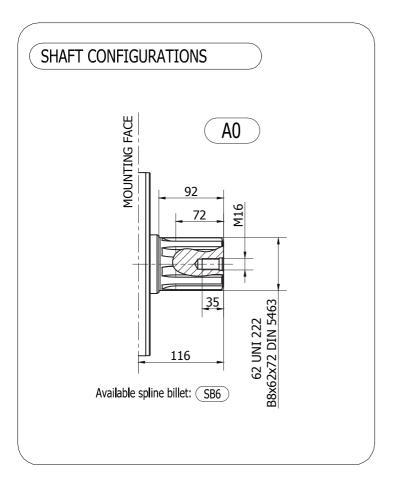
^{- (**)} Please refer to the hydraulic fluid recommendations (pag. 10-11).

^{- (***)} Do not exceed maximum power (see pag. 13).

^{- (****)} For motor operation with a continuous duty cycle at maximum continuous power the flushing is usually required. For more information please contact our technical department.

SHAFTS - IAM H45/C



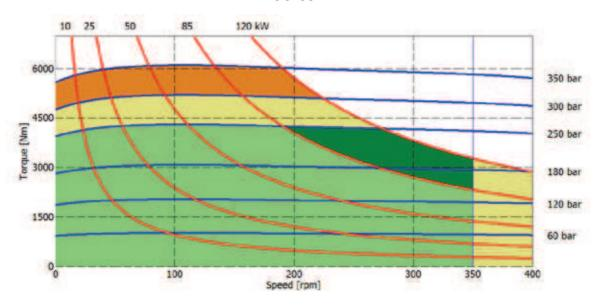


The data specified into the catalogue are for product description purpose only and must not be interpreted as warranted characteristics in legal sense. Italgroup S.r.l. reserves the right to implement modifications without notice. All partial or total reproduction and copy without written authorization of Italgroup S.r.l. is strictly forbidden.

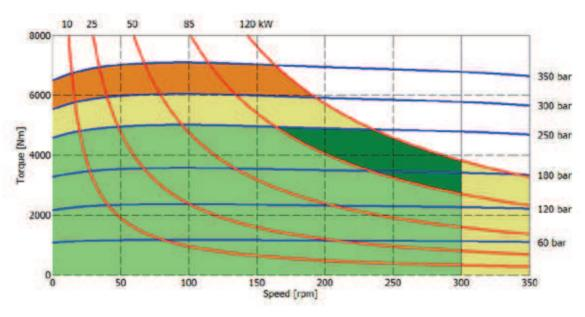


IAM H45 - PERFORMANCE DIAGRAMS

1100 cc



1400 cc



Continuous operation

Continuous operation with flushing or intermittent operation (see below for intermittent operation)
Intermittent operation: permitted for a 15% of duty cycle, for 3 minutes maximum period
Peak operation: permitted for very short periods (3-5 seconds every 10-15 minutes)

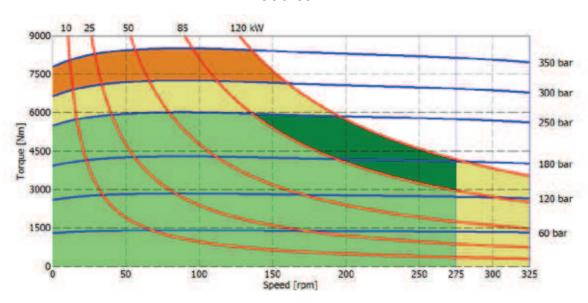
The above diagrams are referring to the hydraulic motor working with a fluid in ideal conditions (viscosity at 40 cSt). In case the working temperature increases and viscosity reach values under the recommended values (see hydraulic fluid recommendations) flushing must be performed or ISO oil grade must be changed. The working temperature must not overcome 70 °C.

The data specified into the catalogue are for product description purpose only and must not be interpreted as warranted characteristics in legal sense. Italgroup S.r.l. reserves the right to implement modifications without notice. All partial or total reproduction and copy without written authorization of Italgroup S.r.l. is strictly forbidden.

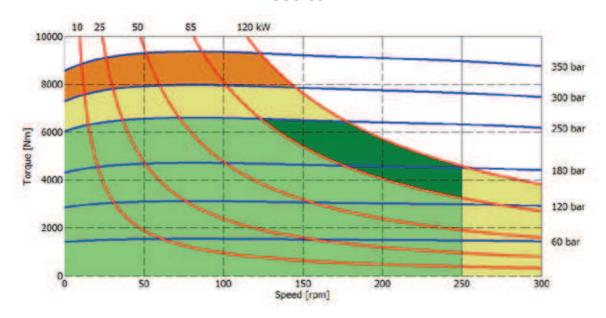
IAM H45 - PERFORMANCE DIAGRAMS



1600 cc



1800 cc



Continuous operation

Continuous operation with flushing or intermittent operation (see below for intermittent operation)
Intermittent operation: permitted for a 15% of duty cycle, for 3 minutes maximum period
Peak operation: permitted for very short periods (3-5 seconds every 10-15 minutes)

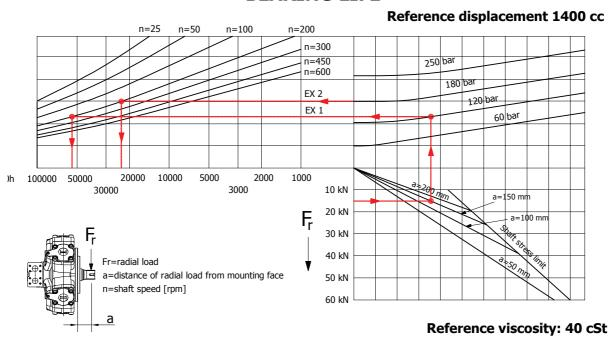
The above diagrams are referring to the hydraulic motor working with a fluid in ideal conditions (viscosity at 40 cSt). In case the working temperature increases and viscosity reach values under the recommended values (see hydraulic fluid recommendations) flushing must be performed or ISO oil grade must be changed. The working temperature must not overcome 70 °C.

The data specified into the catalogue are for product description purpose only and must not be interpreted as warranted characteristics in legal sense. Italgroup S.r.l. reserves the right to implement modifications without notice. All partial or total reproduction and copy without written authorization of Italgroup S.r.l. is strictly forbidden.



IAM H45 - PERFORMANCE DIAGRAMS

BEARING LIFE



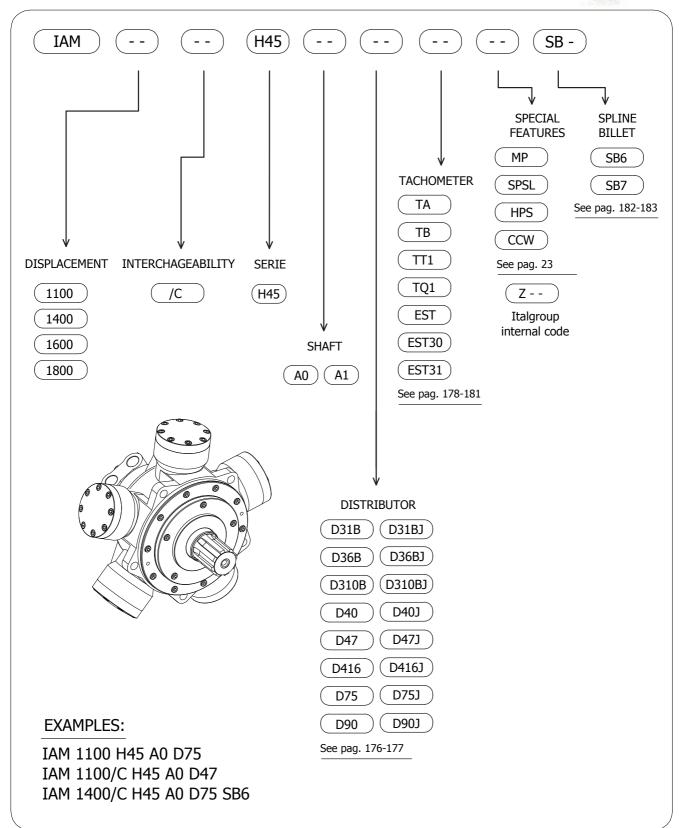
Example:

We suppose (EX2): p=180 [bar], n=200 [rpm]; we obtain an average lifetime of 22000 [h]. If we suppose (EX1): $F_r=15$ [kN], a=150 [mm], n=200 [rpm] and p=120 [bar] we obtain an average lifetime of 51000 [h].

The above data are referring to the IAM H45 series motors, displacement 1400 cc.

IAM H45 - ORDERING CODE





The data specified into the catalogue are for product description purpose only and must not be interpreted as warranted characteristics in legal sense. Italgroup S.r.l. reserves the right to implement modifications without notice. All partial or total reproduction and copy without written authorization of Italgroup S.r.l. is strictly forbidden.